



# KxS Concentration monitor DCM-10 for semiconductor wet chemicals control

PB.DCM-10\_v10\_06\_24

κ×s

#### Technology that is built on over 40 years of industryleading experience

The DCM-10 is renowned for its high accuracy and reliability, making it an essential concentration monitoring tool for incoming chemical check, wafer cleaning, chemical etching and chemical mechanical planarization (CMP).

The DCM-10 measures refractive index and displays temperature-compensated concentration units in % by weight or g/cm<sup>3</sup>.

The DCM-10 operates with a 24 VDC input power supply and offers industry standard communication options, including analog (4-20 mA) and digital (Modbus TCP).

### DCM-10 optical concentration monitor is designed to:

- Define incoming clean chemical and raw CMP slurry density
- Achieve and ensure H2O2 conc% in CMP slurries for copper, tungsten and interlayer dielectric applications
- Correlate etch rate ER in e.g. wafer back side poly etch HNO3:HF and buffered oxide etch BOE
- Optimize bath life of post-etch residue removers like EKC265<sup>™</sup> and other solvents in wet strip tools



#### In-situ concentration monitoring in wafer cleaning tools

- Map and reduce chamber to chamber variability
- Optimize the chemical bath. In the hot SC-2 sequence the data shows a slight decreasing trend. May indicate H2O2 degradation.
- DIW rinse time may be reduced for higher throughput
- Proof would be Photo Limited Yield and Metal 1-Layer test in defect characterization
- Fault detection




#### Key features

- True standalone operation: All measurement functions contained within the sensor, eliminating the need for an external transmitter
- Dual-body construction: Optical components remain intact even if the flow cell is removed, ensuring consistent performance.
- Material compatibility: Materials designed to withstand the demanding conditions of semiconductor processing in the basement and cleanroom environments
- Thermal management: Solid optics module provides excellent thermal properties, rigidity and weight reduction.
- Isolated electronics for true process temperature measurement and compensation.

### Excellent flow properties

- True full bore: Ensures optimal flow in the internal locus of flow cell.
- Optimized laminar flow: Minimizes shear force on liquids.
- Our unique internal laminar flow path near the measurement window ensures no shear forces on sensitive fluids and no pressure drop in the process.

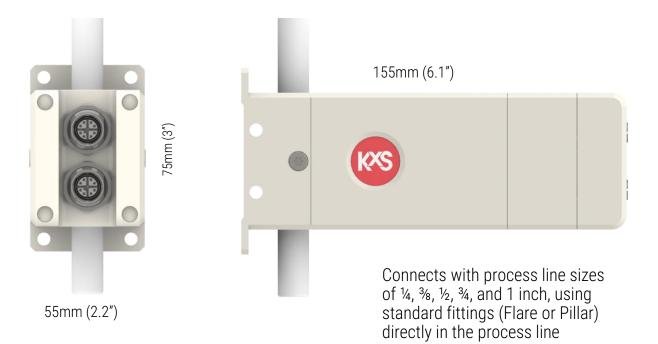
Thermal break FKM o-ring (encapsulated sealing) Sapphire window Temperature element




encapsulated)

Full bore flow cell

## Extra small footprint design and easy installation



### Digital and analog M12 connectors



The DCM-10 operates with a 24 VDC input power supply and offers flexible communication options, including analog (4-20 mA) and digital (Modbus TCP)

When using the analog signal, the digital port serves as a service port for configuration and diagnostics via a computer web browser, external display, or mobile device

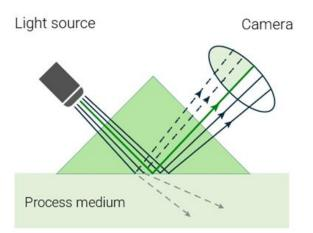
All port options can be utilized simultaneously, providing seamless integration and monitoring capabilities

### Optical refractive index measurement principle

KxS process refractometers DCM (digital concentration monitoring) employ the physical phenomenon of Refractive Index to define liquid concentration.

Optical concentration measurement is based on Snell's law and the critical angle of total reflection to provide precise readings.

Light is emitted from an LED and directed towards the interface between an optical window and the liquid being measured. As the concentration of the liquid changes, specific angles of the light are totally reflected and partially reflected back, producing light and shadow interface that is captured by a digital camera sensing element.



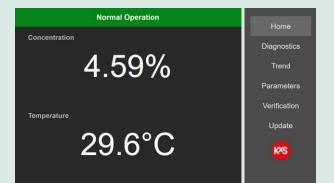
This interface is detected by the lightactivated camera pixels and converted into refractive index (RI).

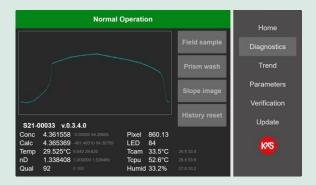
The RI values can be directly used or further translated into any concentration units, such as percentage by weight. This method ensures that measurement signals are provided instantaneously, allowing for real-time process control.

#### User interface

The DCM-10 measures refractive index and displays temperature-compensated concentration units in % by weight or g/cm<sup>3</sup>. All measurement functions are integrated in the sensor in a standalone setup, no transmitter is required. However, external displays with different sizes are available for connection through the sensor digital port. Computer, tablet or mobile phone with a web browser serves as user interface for accessing sensor diagnostics and settings.

Advanced optical image detection with proprietary pattern recognition.





### DCM-10 concentration monitor for semiconductor industry

| Refractive Index range, standard:  | Full range, nD=1.32001.5300 (equival by definition to 0100%wt)  |
|--|---|
| Output units:  | RIU (refractive index unit) / Conc% / g/cm <sup>3</sup>   |
| Measurement precision:<br>Measurement accuracy:  | ± 0.025 %wt<br>± 0.0002 refractive index unit   |
| Temperature accuracy:  | ±0.75°C in range 20-40°C. Standard deviation 0.05°C.  |
| Speed of response:   | 1s undamped   |
| Optics:  | No mechanical adjustments and digital measurement with 4K camera element, 589 nm wavelength light emitting diode (LED), built-in Pt-1000 (1/3B) temp sensor (linearization according to IEC 751)                    |
| Temperature compensation:  | Automatic, individual zero point calibration  |
| Calibration:   | NIST traceable calibration, verification with standard RI liquids   |
| Wetted parts:  | PFA, Sapphire, ECTFE<br>Encapsulated sealing: FFKM o-ring<br>Sensor housing: polypropylene(PP)  |
| Process connection:  | Standard tube ends for Flare, Pillar Type or PrimeLock®<br>Tube sizes: ¼", ¾", ½", ¾" or 1"   |
| Process temperature:<br>Ambient temperature:<br>Sensor protection class:<br>Sensor weight: | 0°C (32°F)85°C (185°F)<br>0°C (32°F)45°C (113°F)<br>IP67, Nema 4X<br>330g (11.6 oz)   |
| Outputs and connections:<br>Digital M12 connector:   | 24VDC power supply and Modbus TCP, cable lengths 2-10m (6-33ft), max, 70m(230ft)  |
| Analog M12 connector:  | 24VDC power supply and 2x independent 4-20mA outputs,<br>normal cable length 10m(33ft), max, 200m(660ft). Max. load 1000 Ohm  |
| Sensor power consumption:  | max. 2.5W   |
| Options:   | Modular Connection Unit,<br>7" or 15" HMI, full color touch screen interface<br>Communication protocol PLC software add-on from Modbus TCP to<br>Ethernet IP. Protocol converter module from Modbus TCP to Profinet |

KxS Technologies Oy Zirkonipolku 2 01700 VANTAA FINLAND kxstechnologies.com info@kxstechnologies.com KxS Technologies LLC 1400 Roaring Fork 78641 Leander, TX USA kxstechnologies.com info@kxstechnologies.com

K/S

We reserve the right to technical alterations