DCM-10INLINE CONCENTRATION MONITOR FOR CRITICAL FAB WET CHEMICALS



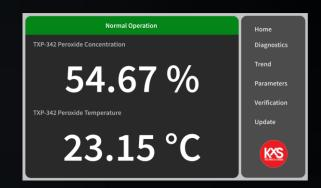


APPLICATIONS

DCM-10 optical concentration monitor is designed to:


- Define incoming clean chemical and raw CMP slurry density
- Achieve and ensure H₂O₂ conc% in CMP slurries for copper, tungsten and interlayer dielectric applications
- Correlate etch rate ER in e.g. wafer back side poly etch HN03:HF and buffered oxide etch BOE
- Optimize bath life of post-etch residue removers like EKC265™ and other solvents in wet strip spinning tools






Other typical application uses:


- Chemical feed and blend verification of SC-1 and SC-2
- Silicon wet etch with 50% KOH
- Titanium etch with H₂SO₄:HNO₃:H₃PO₄ blends
- Post-CMP cleans with various mixtures





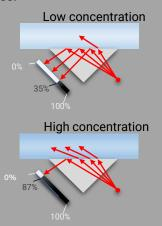


14"...1" Full bore flow cells for industry standard connections (Flare, Pillar)




Measurement principle

The optical concentration measurement is based on *Snell's law* and *critical angle* of total reflection. Light is transmitted from the LED to the interface between the optical window and the liquid. With the concentration of the liquid, defined angles are reflected back creating light and shadow interface images on the digital camera. The interface of the light activated pixels is converted to refractive index units and concentration values.



Digital and analog M12 connectors

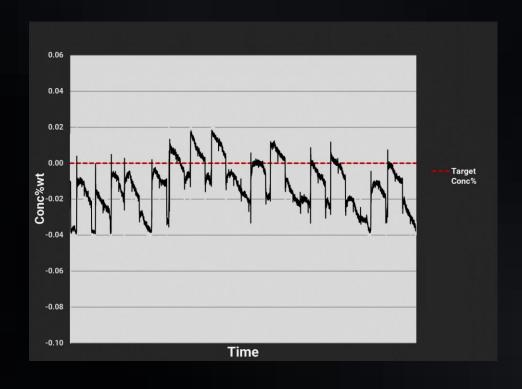


ONE MOTIVATION: Reduce mix-to-mix and chamber-to-chamber variability



Distinct interface detection of

- dilute HF
- DIW flush
- cold SC-1
- hot SC-2
- cold SC-2
- hot HCl
- cold HCl



Chemical spiking and dispense

- H202 in CMP slurries
- H202
 NH3 water
 and HCI
 in tool in-situ
 blending
- Incoming CMP slurry density



DCM-10 concentration monitor specifications

Refractive Index range, standard: Full range, nD=1.3200...1.5300 (equival by definition to 0...100%wt)

Output units: RIU (refractive index unit) / Conc% / g/cm³

Measurement precision: ± 0.025 %wt

Measurement accuracy: ± 0.0002 refractive index unit

Speed of response: 1s undamped

Optics: No mechanical adjustments and digital measurement with

4K camera element, 589 nm wavelength (sodium D-line) light emitting diode (LED), built-in Pt-1000 (1/3B) temp sensor

(linearization according to IEC 751)

Temperature compensation: Automatic, individual zero point calibration

Calibration: NIST traceable calibration, verification with standard RI liquids

Wetted parts: PFA, Sapphire, ECTFE

Encapsulated sealing: FFKM o-ring Sensor housing: polypropylene(PP)

Process connection: Standard tube ends for Flare, Pillar Type or PrimeLock®

Tube sizes: ¼", ¾", ½", ¾" or 1"

Process temperature: 0°C (32°F)...85°C (185°F) Ambient temperature: 0°C (32°F)...45°C (113°F)

Sensor protection class: IP67, Nema 4X Sensor weight: 330g (11.6 oz)

Outputs and connections:

Digital M12 connector: 24VDC power supply and Modbus TCP, conversion to other

protocols with converter module, cable lengths 2-10m (6-33ft),

max, 70m(230ft)

Analog M12 connector: 24VDC power supply and 2x independent 4-20mA outputs,

normal cable length 10m(33ft), max, 200m(660ft). Max. load 1000 Ohm

Sensor power consumption: max. 2.5W

Options: Modular Connection Unit,

4", 7" or 15" HMI, full color touch screen interface

Communication protocol PLC software add-on from Modbus TCP to Ethernet IP. Protocol converter module from Modbus TCP to Profinet

We reserve the right to technical alterations



